Tuff-Step provides safe temporary working access to most sloped surfaces where anchoring is possible. May be used as individual stairs or joined together for longer runs. Possible uses include road/rail embankments, river banks, gravel pits, earth retaining walls, trenching, access to accident sites, construction sites, vehicles, general hilly terrain and temporary access between building levels. Can also provide safe temporary bridging over small holes and eneven terrain.

TS Walkway

Tuff Built's NEW "TSWalkway" is designed to provide safe, clean accessibility on job sites where weather and/or heavy equipment has made the ground terrain inaccessible.

Features are:

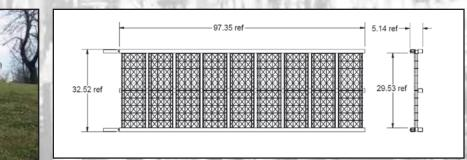
- 1. Lightweight
- 2. Heavy duty, non-slip, UV stablized polyurethane plastic.
- 3. Open tread design prevents build up of ice, snow, and/or mud.
- 4. Maximum load is 900lbs (409.1 kgs) per sqf.
- 5. Can be used on slopes up to 20°.

Corner and Tee Walkway sections, along with a variety of handrail and post designs allow for custom layout for your job site.



Part #	Description	Weight
15161	TS Walkway, 9W X 97.35"	73.0lbs (33.1kgs)
15162	TS Walkway, 3W Corner 90	28.0lbs(12.7kgs)
15163	TS Walkway, 3W Tee	27.0lbs(12.2kgs)
15165	TS Walkway, Spike	1.2lbs(0.54kgs)
15166	TS Walkway, Post	5.0lbs(2.3kgs)
15182	TS Walkway, Outside Corner Post	5.5lbs(2.5kgs)
15192	TS Walkway, Inside Corner Post	6.0lbs(2.7kgs)
15183	TS Walkway, Handrail 73.00" (2pcs)	10.6lbs(4.8kgs)
15184	TS Walkway, Handrail 171.00″ (2pcs)	25.0lbs(11.3kgs)
15185	Adjustable Handrail 97.50" to 150.00" (2pcs)	24.0lbs(11.3kgs)
15082	Adjustable Handrail 72.00" to 115.00" (2pcs)	17.3lbs(7.8kgs)
15186	TS Walkway, Connector	0.75lbs(0.35kgs)

TS Walkway (PT#15161) comes with 2 pcs of Connector (PT#) 15186).



Other Product Categories:

- . Winches & Accessories
- Self Retracting Lifelines & Accessories
- 3. Tripods & Accessories
- . Hoists, Davits & Accessories
- 5 Portable Bases
- 6. Permanent Bases
- . Pole Hoists & Horizontal Entry Systems
- 8. Beam Clamps & Anchor Points
- 9. Mobile Stair Systems with Fall Protection
- 10. A-Frames & Quad-Frames
- 1. Mobile Horizontal Rail Systems
- 12. Portable Anchor Points & Restricted Space Davit Systems

- 13. Handrailing Systems & Accessories
- 14. Horizontal Rail & Trolley Systems
- 15. Rescue Systems & Accessories
- 16. Portable Fall Arrest Anchor Posts
- 7. Tuff-Step Access Systems & Accessories
- 18. Exosphere Customizable Portable Fall Protection Anchor Systems
- 19. Exosphere Highway Trailer Fall Protection Anchor System
- 20. Exosphere All Terrain 4x4 Fall Protection Anchor System
- 21. Custom Fabrication Engineering



Tuff-Step Access Stair Systemsand Accessories













Mailing Address:

Printed in Canada

122 Paquin Road Winnipeg, Manitoba, Canada R2J 3V4 UFF BUILT PRODUCTS IN

Toll Free: 1-877-422-6053
Tel: 1-204-222-4025
Fax: 1-204-222-4080
www.tuffbuiltproducts.com

• Easy, fast setup time

Lightweight

Features

Energy absorbing design

Category 17









All Rights Reserve

Copyright © 2017


Patent Pending

ng Pt# 117591 Rev03

Tuff- Step provides safe temporary working access to most sloped surfaces where anchoring is possible. May be used as individual stairs or joined together for longer runs. Possible uses include road/rail embankments, river banks, gravel pits, earth retaining walls, trenching, access to accident sites, construction sites, vehicles, general hilly terrain and temporary access between building levels. Can also provide safe temporary bridging over small holes and uneven terrain.







Common features of Tuff-Step are:

- 1. Heavy Duty non0slip thermoplastic tread.
- 2. Open design prevents build up of ice, snow, and mud.
- 3. Max load is 550lbs (250kgs) per step.
- 4. Adjustable slope 0-55 degree (5 position).
- 5. Unlimited number of steps that may be used together with or without anchors,.





Single Steps

Step Sections

- Heavy duty non-slip thermoplastic tread.
- Open design prevents build up of ice, snow, and mud.

• Maximum load is 550lbs (250kgs) per step.

- Adjustable slope 0-55° (5 position).
- Unlimited number of steps may be used together, with or without anchors.

• Steps are mounted to Aluminum Support

Maximum load is 550lbs (250kgs) per

• Adjustable slope 0-55° (5 position).

•Unlimited number of Step sections may be used together, with or without anchors.

 Narrow or Wide Steps permanently mounted to aluminum frames, 8, 12, 16 steps per

Portable Walkways or Ramps

• Steps can fold down to create a flat,


• Maximum load is 550lbs (250kgs) per

non-slip walkway or ramp


• Handrail optional.



15004: Single Narrow Step with Ground Spikes Measures 14x17 in (356x432mm) Weight 6.35lbs (2.88kgs)



15005: **Single Wide Step with Ground Spikes** Measures 14x31.5 in (356x800.1mm) Weight 9.80lbs (4.45kgs)



rice	Part #	Description	Price
	15008	4 Step Wide Section	
	15009	8 Step Wide Section	



Part #	Description	Price
15006	4 Step Narrow Section	
15007	8 Step Narrow Section	



	Wide	
Part #	# steps/ approx. overall length	Price
15018	8/95.00" (2413mm)	
15020	12/141.50" (3594mm)	
15022	16/188.75" (4794mm)	

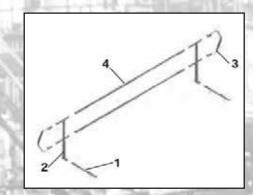


Handrails

section.

Handrails, Connection Tubes and Post Assemblies are designed to be used on Step Sections or Portable Walkways/Ramps. Connection Tubes allow users to have Handrails on one or both sides of step assemblies. Handrails are designed to "span" one section to another. Depending on the length or the "run", 1 (one) Connection Tube is required per section.

Item #	Part #	Description	Price
1	15076	Connection Tube (Narrow)	
	15075	Connection Tube (Wide)	
2	15078	Post Assembly	
3	15085	End Rail	
4	15082	Adjustable Handrail (2pcs, 72″ to 115″ / 1829 to 2921mm)	
*	NA	Non-Adjustable Handrails (2pcs)	·



Para-Stair Narrow Step Systems

Part #	Description	
15136	Para-Stair, Top Landing (Narrow Assembly)	
15136	Para-Stair Assembly, 4-NS (Handrails both sides)	
15136	Para-Stair Assembly, 6-NS (Handrails both sides)	
15136	Para-Stair Assembly, 8-NS (Handrails both sides)	
15136	Para-Stair Assembly, 10- NS (Handrails both sides)	
15136	Para-Stair Assembly, 12-NS (Handrails both sides)	
15136	Para-Stair Assembly, 16-NS (8-NS 2X, Handrails both sides)	
15136	Para-Stair Assembly, 20-NS (10-NS 2X, Handrails both sides)	

Para-Stair Wide Step Systems

Part #	Description	Price
15132	Para-Stair, Top Landing (Narrow Assembly)	
15111	Para-Stair Assembly, 4-WS (Handrails both sides)	
15112	Para-Stair Assembly, 6-WS (Handrails both sides)	
15113	Para-Stair Assembly, 8-WS (Handrails both sides)	
15114	Para-Stair Assembly, 10- WS (Handrails both sides)	
15115	Para-Stair Assembly, 12-WS (Handrails both sides)	
15120	Para-Stair Assembly, 16-WS (8-WS 2X, Handrails both sides)	
15121	Para-Stair Assembly, 20-WS (10-WS 2X, Handrails both sides)	

Wide variety of heights and combinations are available Please call for more information.

Para-Stair Common Parts

	Item #	Part #	Description	Price
	1	15135	Para-StairPost Assembly	
	2	15137	Para-Stair Bottom Stabalizers (2pcs)	
	3	15133	Para-Stair Top/Bottom Wide Anchor (2pcs)	
d	4	15134	Para-Stair Top/Bottom Wide Anchor (1pcs)	
v	5	15085	End Rail	
9	6	15140	Handrails, 8-step Para-Stair (2pcs)	
1	7	TBA	Para-Stair, Top Landing (Narrow or Wide)	
100	8*	TBA	Para-Stair Section (Narrow or Wide)	

Para-Stair Sections come in increments of 4, 6, 7, 10, 12, 15, 20 and 24 steps as one pieces asset

Para-Stair Systems

Para-Stair Systems are self supporting stair for accessing elevated

Para-Stair Systems re designed so that the Stair tread remains level over an operating range of 30° to 60°.



PT# 15102; Para-Stair Assembly, 16-NS Consists of 15136 (1X), 15135 (6X), 15137 (1X), 15085 (4X), 15141 (1X). Height 176.50" (4483mm) x Offset 122.63" (3115mm). Minimum(30°): Height 102.00" (2591mm) x Offset 196.50" (4994mm).



* note: Non-Adjustable Handrails are designed to fit where the Adjustable Handrails can not.