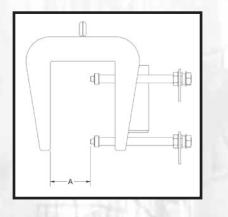
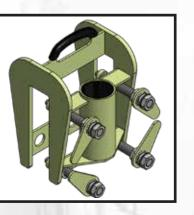
Fixed Barrell Mounts

Part #	Model	Finish	Weight	Price
30036		CS-500	43.0 lbs (19.4kgs)	
30045	Barrel Mount Base Fixed (2.00″ Throat) A= 0.19″ to 2.00″ (0.00mm to 50.8mm)	304 SS	45.0 lbs (20.3kgs)	
30044		316 SS	45.0 lbs (20.3kgs)	
30161	Barrel Mount Base Fixed (5.00″ Throat) A= 0.19″ to 5.00″ (0.00mm to 127.0mm)	CS-500	45.7 lbs (20.6kgs)	
30192		304 SS	47.7 lbs (21.5kgs)	
30193		316 SS	47.7 lbs (21.5kgs)	
30166		CS-500	47.5 lbs (21.4kgs)	
30195	Barrel Mount Base Fixed (7.00″ Throat) A= 0.19″ to 7.13″ (4.8mm to 181.0mm)	304 SS	49.5 lbs (22.3kgs)	
30196		316 SS	49.5 lbs (22.3kgs)	

- D-duct Cate

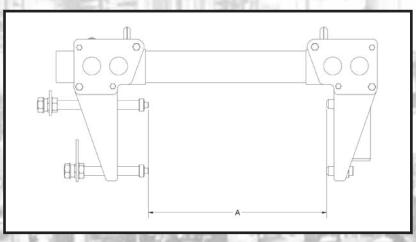
Othe	r Product Categories:	
1.	Winches & Accessories	13.
2.	Self Retracting Lifelines & Accessories	14.
3.	Tripods & Accessories	15.
4.	Hoists, Davits & Accessories	16.
5	Portable Bases	17.
6.	Permanent Bases	18.
7.	Pole Hoists & Horizontal Entry Systems	
8.	Beam Clamps & Anchor Points	19.
9.	Mobile Stair Systems with Fall Protection	
10.	A-Frames & Quad-Frames	20.
11.	Mobile Horizontal Rail Systems	
12.	Portable Anchor Points & Restricted Space	21.
	Davit Systems	





Adjustable Barrel	Mou

Part #	Model	Finish	Weight	Price
30029	Barrel Mount Base, Adjustable A= 1.00" to 25.00" (0.00mm to 635.0mm)	CS-500	96.00 lbs(43.2kgs)	















Mailing Address:

122 Paquin Road Winnipeg, Manitoba, Canada R2J 3V4



inted in Canada

July 2017

All Rights Reserved



Portable Bases



Handrailing Systems & Accessories Horizontal Rail & Trolley Systems Rescue Systems & Accessories Portable Fall Arrest Anchor Posts

Tuff-Step Access Systems & Accessories

Exosphere Highway Trailer Fall Protection

Exosphere All Terrain 4x4 Fall Protection

Custom Fabrication Engineering

Exosphere Customizable Portable Fall

Protection Anchor Systems

Anchor System

Anchor System









Toll Free: 1-877-422-6053 1-204-222-4025 Tel: 1-204-222-4080 Fax: www.tuffbuiltproducts.com

Copyright © 2017

Patent Pending

Pt# 117579 Rev03

Features

- Lightweight
- Easy, fast setup time
- Energy absorbing design

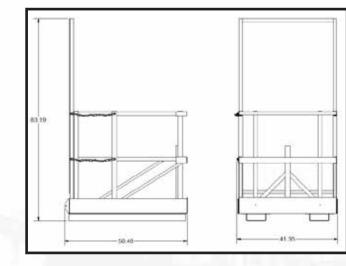
Category 5



Tuff Built Products Pro-Series portable davit bases allow for set up and use at multiple locations with no need for permanent installations. Various designs are available, including free standing, counter weighted, clamp-on, or vehicle mounted systems.

Pro-1 Forklift Basket

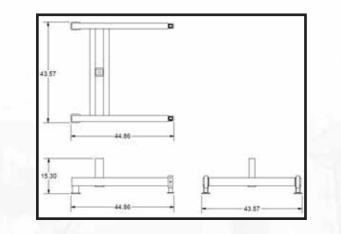
Pro-1 Forklift Basket is designed for working at height when secured to a forklift.



Part #	Model	Weight	Price
30164	Pro-1 Forklift Basket	29.5 lbs (13.4kgs)	

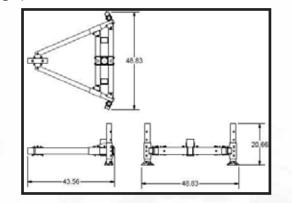
Pro-1 Series Bases

Pro-1 Series Portable Bases are designed to be compact and lightweight. For use with Pro-1 Davits only.



Part #	Model	Weight	Price
30067	Pro-1 Base, Portable	24 lbs (10.9kgs)	

The Pro-3 Counterweight Base has a common main center with a variety of anchoring and/or positioning options.

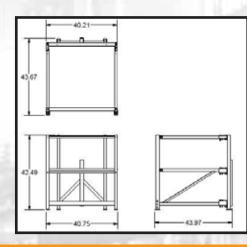


Part #	Model	Weight	Price
30071	Pro-3 Base	65 lbs (29.5kgs)	

Options include: Rail Clamp for anchoring to railway track rails, a wheeled weight cart and/or weight rack for counterbalanced applications, a hitch mount adapter that plugs into a vehicle tow receiver.

Pro-1 Guardrail Bases

Pro-1 Guardrail Bases have the option of a bar or chain entry gate, for use with any Pro-1 Davit.



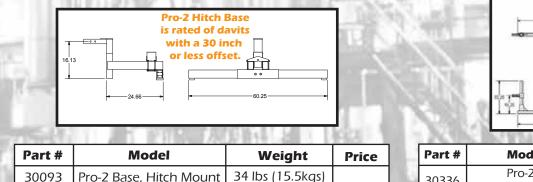
Part #	Model	Weight	Price
30017	Pro-1 Guardrail w/Bar Gate	55 lbs (24.9kgs)	
30098	Pro-1 Guardrail w/Chain Gate	55 lbs (24.9kgs)	

Pro-2 Hitch Bases

Pro-2 Heavy Duty Hitch Bases

-111

Pro-2 Series Portable Bases are versatile and designed for rugged and demanding applications. This system MUST be attached to a vehicle when the system is in use. For use with any Pro-2, Pro-2, Pro-3 Davits.



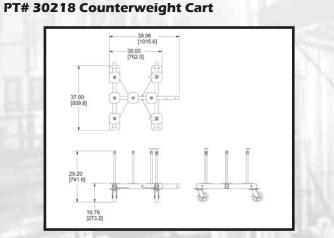
	F		
Part #	Model	Weight	Price
30336	Pro-2 Base, Heavy Duty Hitch Mount	155 lbs (70.5kgs)	

Pro-2 Heavy Duty

Hitch Base is rated

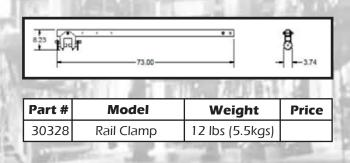
for davits with 50

inch or less offset



Part #	Model	Weight	Price
30218	Counterweight Cart	120 lbs (54.5kgs)	

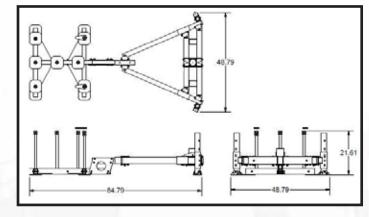
PT# 30328 Rail Clamp Adapter



Specifications are subject to change without notice.

Pro-3 Counterweight Base System

Extensions to make the system longer are available to position system as needed. Weights are NOT included. (25 lbs weights are recommended).



Part #	Model	Weight	Price
30073	Pro-3 Base, Counterweight	120 lbs (54.5kgs)	

Pro-3 Bridge Barrier Accessories

The Bridge Barrier system is designed to provide fall protection for workers while on the side of a bridge. Bridge Barrier accessories allow for a secure counterweight system while going over barriers, handrails, dividers and other partitions.



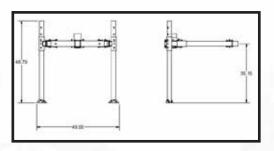
PT# 30421

Part #	Model	Weight	Price
30420	Bridge Barrier Hitch Attachment	27.0 lbs (12.3kgs)	
30421	Bridge Barrier Vehicle Wheel Rack	63.0 lbs (28.6kgs)	

Pro-3 Portable Base

The Pro-Portable Base has four (4) independent leveling legs and fits around hole sizes of 54" to 75" (Diameter).

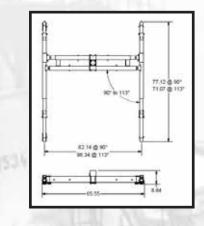
Pro-3 Bridge Barrier



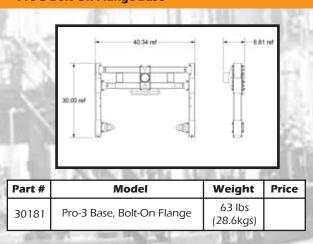
Part #	Model	Weight	Price
30072	Pro-3 Base, Bridge Barrier	72 lbs (32.7kgs)	

Pro-3 Portable Heavy Duty Base

The Pro-3 Portable Heavy Duty Base fits around hole sizes of 58" to 136" (Diameter).



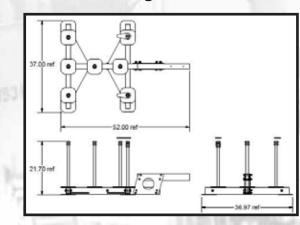
Part #	Model	Weight	Price
30115	Pro-3 Base, Portable Heavy Duty	86 lbs (39.1kgs)	



3

Pro-3 Counterweight Base Attachments

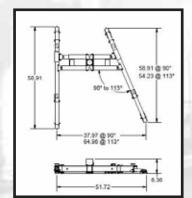
PT# 30180 Counterweight Rack



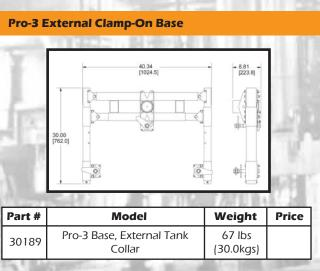
Part #	Model	Weight	Price
30180	Counterweight Rack	80lbs (36.3kgs)	

PT# 30354 Hitch Adapter

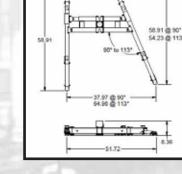
2.76 ret		0	0	
2.00 ref				
	1. JUN: 1 0.1 1-1000	N State	and the second second	
Part #	Model	Weight	Price	



	Part #	Model	Weight	Price
	30070	Pro-3 Base, Portable	61 lbs (27.7kgs)	



Pro-3 Bolt-On Flange Base



100	81.	1	To 1	
10.11			0.36	

Part #	Model	Weight	Price
30070	Pro-3 Base, Portable	61 lbs (27.7kgs)	